

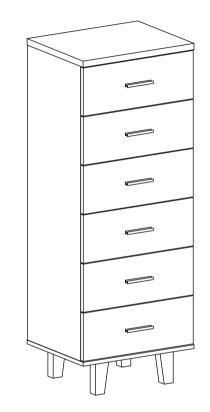
#### **ALTON Slim Tallboy 6 Drawers**

Code: 23149

#### **Assembly Instructions**

Thank you for your purchase. Please follow the instructions below for correct assembly.

- Quicker assembly, we recommend the use of a power drill on a low-speed setting.
- We strongly recommend that the product is assembled on a flat and smooth surface and keep on the samehorizontal line, otherwise, there will be a phenomenon of screw dislocation and cannot be installed.



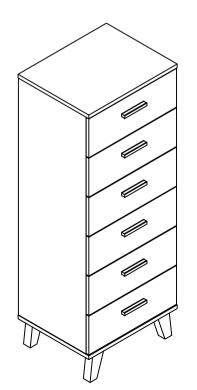
#### $\wedge$

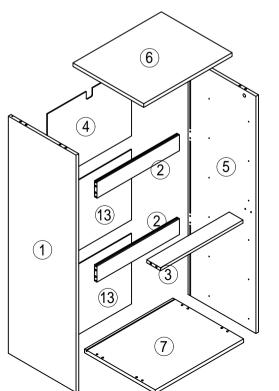
WARNING: Any furniture that is not anchored to a wall has the potential to tip over in certain circumstances, i.e. if a child attempts to climb up on the furniture or in the event of an earthquake. Accordingly, we recommend that all furniture is anchored to a wall. We supply a safety wall anchor with all furniture sold and we recommend these are used to prevent your product tipping. See our blog here or more info on using wall anchors.

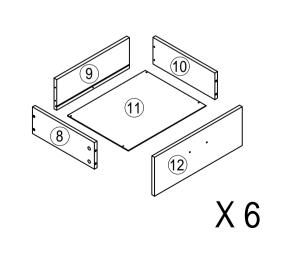
### BetaLife =

Proudly present by treasurebox - www.treasurebox.co.nz

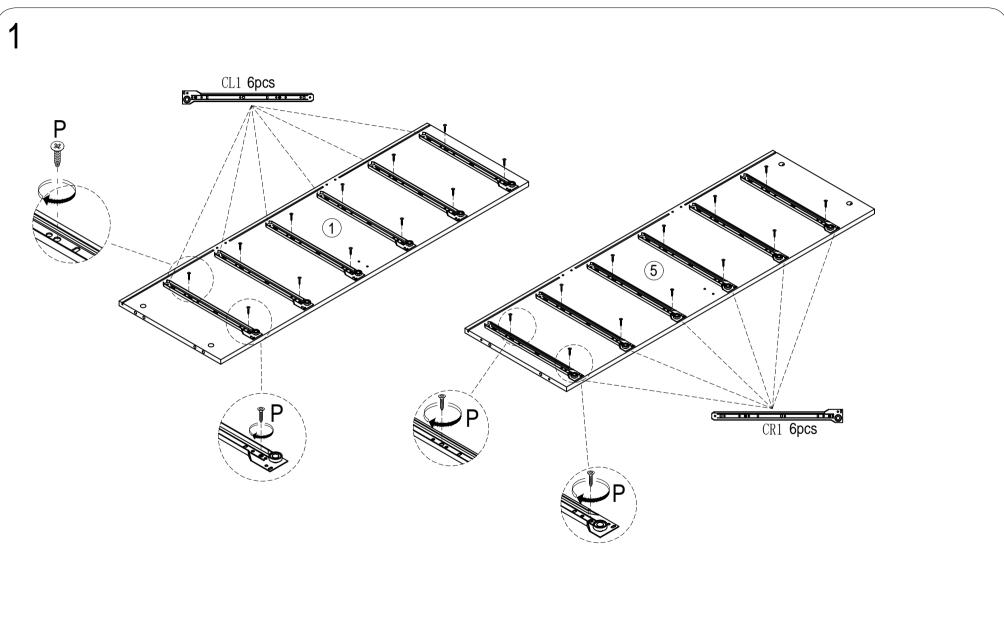
A	×	В		С		D		E		F	<uunit (f)<="" th=""><th>G</th><th><math display="block">\bigcirc</math></th></uunit>	G	$\bigcirc$
40pcs	Ø15*11	40pcs	7.8*35	8pcs	7.8*30	1pcs		4pcs	Ø7*48	10pcs	M3*16	2pcs	
Н	<uunter (f.)<="" th=""><th></th><th>000000000000</th><th>J</th><th></th><th>K</th><th>0</th><th>L</th><th></th><th>Μ</th><th></th><th>N</th><th></th></uunter>		000000000000	J		K	0	L		Μ		N	
17pcs	M4*16	25pcs	M4*40	6pcs	126*18*15	12pcs	4*30	10pcs		24pcs	Ø20	1pcs	62*40*18
0	<u>шц ()</u>	Ρ	<uunit (f)<="" td=""><td>Q</td><td></td><td>R</td><td></td><td>CL1</td><td>DL1</td><td></td><td></td><td></td><td></td></uunit>	Q		R		CL1	DL1				
1pcs		24pcs	M3.5*14	24pcs	M3.5*18	4pcs	$\checkmark$	6sets	CR1	)			





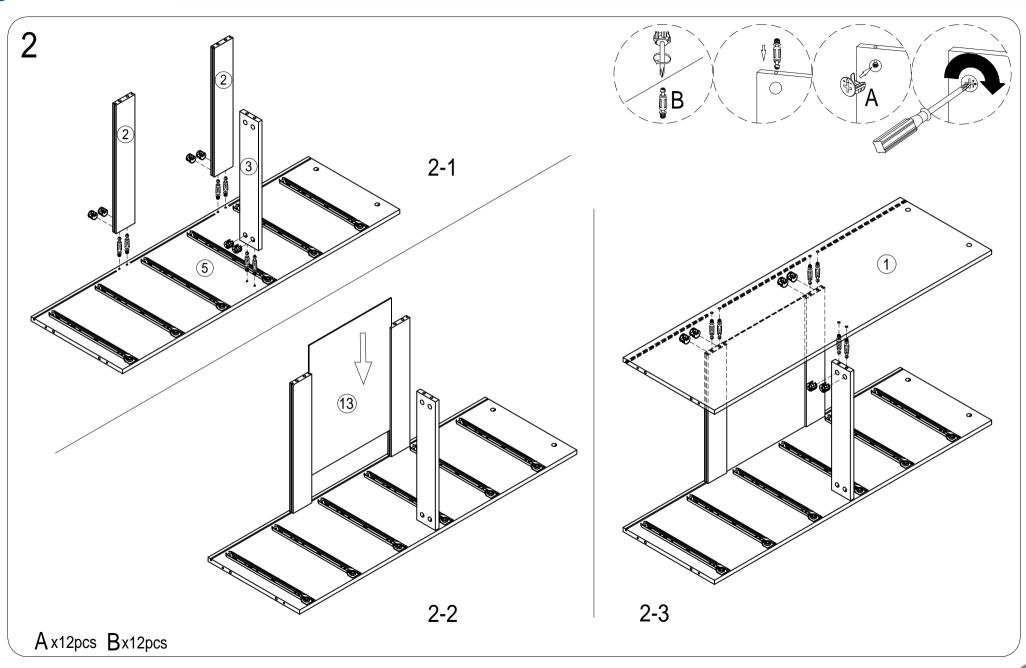


### ₿etaLife =



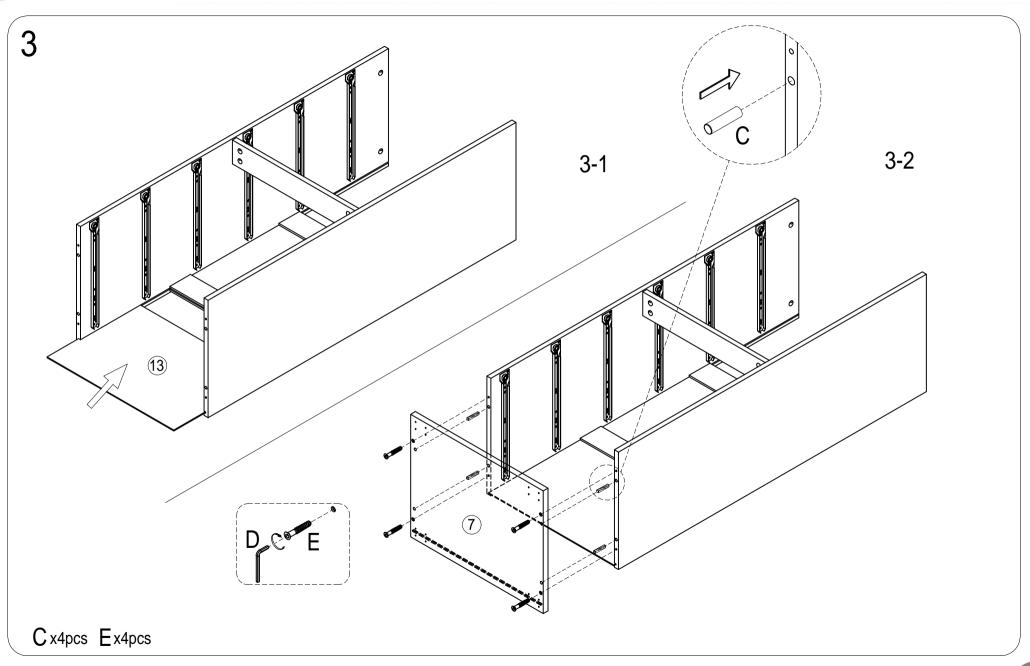
CL1 x6pcs CR1 x6pcs P x24pcs

### ßetaLife \_\_\_\_\_

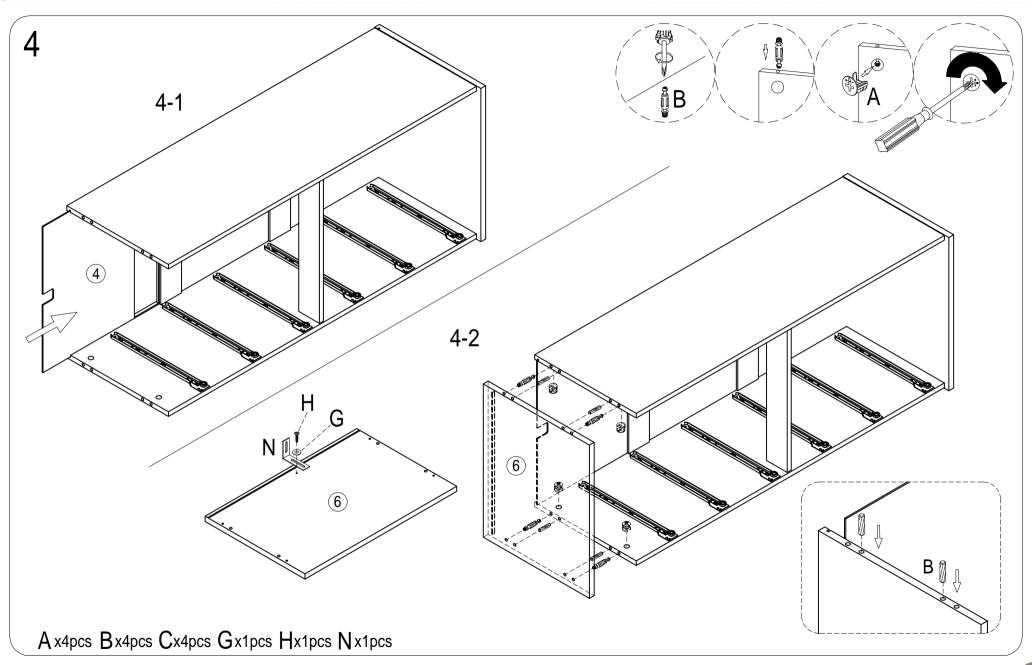


# ßetaLife \_\_\_\_\_

Proudly present by treasurebox - www.treasurebox.co.nz

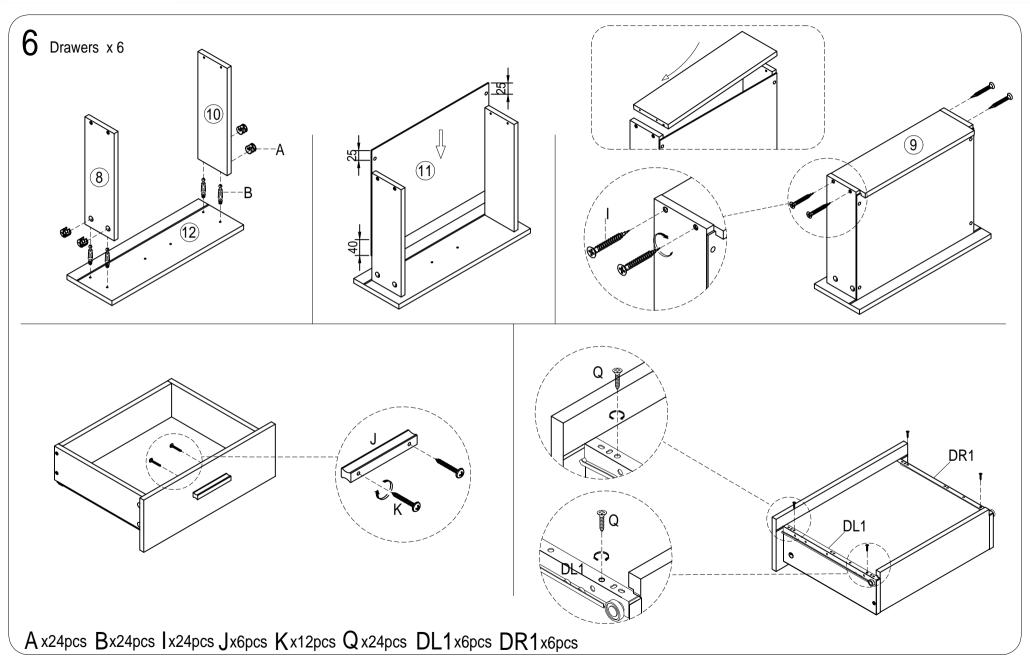


### BetaLife =



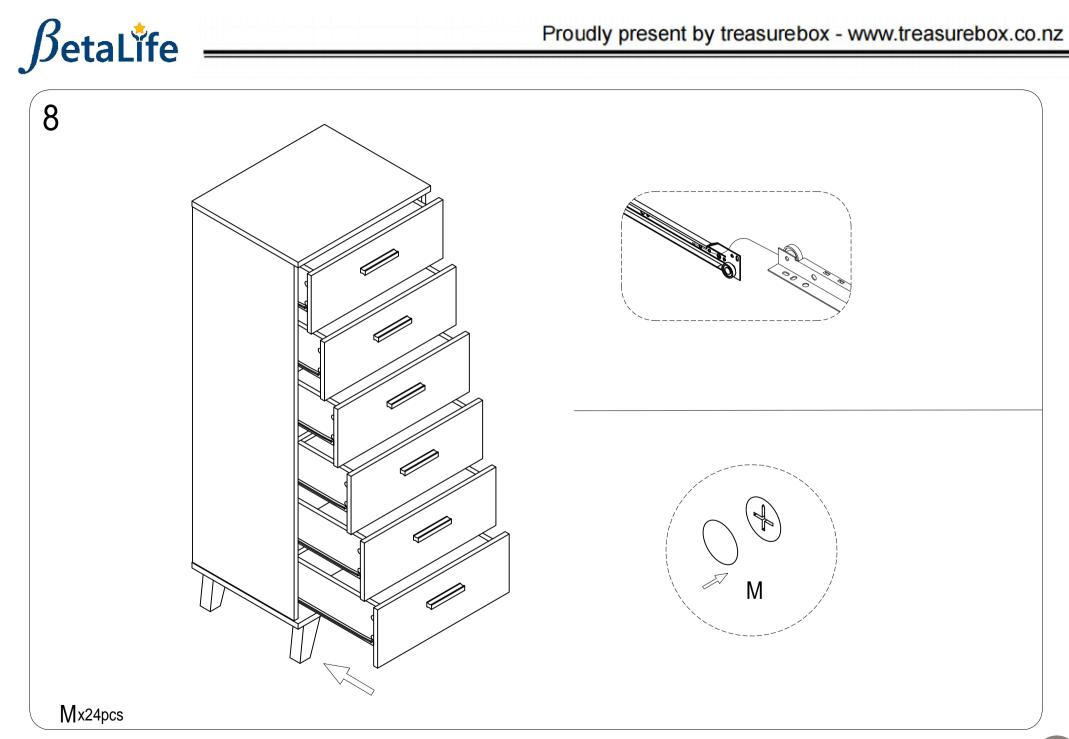
#### ₿etaLife = Proudly present by treasurebox - www.treasurebox.co.nz 5 a b 5-1 a=b√ °o 5-2 F R Η 5-3 H x16pcs F x10pcs R x4pcs L x10pcs

## ₿etaLife =



# BetaLife = 7 2. 3. 1. Q $\times$ 1290mm Ox1pcs Gx1pcs Ix1pcs

Proudly present by treasurebox - www.treasurebox.co.nz





#### SURFACE CARE INSTRUCTIONS

A little care and attention will extend the life and good looks of your furniture. Take care when using materias which might spill, or be sharp or abrasive, on the surface of your furniture.

**Normal Cleaning:** For normal cleaning use a soft, dry, clean cloth.

**Glass Cleaning for Frosted Glass:**Do not use glass cleanef of solvent based cleanerson glass that has a frosting effect on it.

**Normal Glass Cleaning:** You may use normal glass cleaning products on all other types of glass,Use a soft non-abrasive cloth to remove light dust and finger prints

**Leather & Vinyl Cloth Cleaning:**Under no circumstances should any abrasive materials be used on these surfaces, as it will result in irreparable damage.prints.

Do not use solvents, solvent based cleaners, scouring pads, steel wool or scrubbing brushes to clean this furniture item.

Only use a slightly damp, soft, clean cloth on this surface if cleaning is needed. Do not scrub

#### CAUTION

1. When moving this furnituye item, please always hold up the product. Dragging or sliding could damage the product itself and the floor surface.

2. As with all furniture, this unit should not be exposed to direct sunlight, extreme temperatures or moiture, as this can result in irreparable damage.

3. Be sure to protect the floor, wall or surrounding furniture with a carpet, blanket or shock-absorbing materials during assembly in order not to damage them.

